# 19

# **The Phase Rule**

# CHAPTER

#### CONTENTS

PHASE RULE

WHAT IS MEANT BY A 'PHASE' ?

WHAT IS MEANT BY 'COMPONENTS'?

DEGREES OF FREEDOM

DERIVATION OF THE PHASE RULE

ONE-COMPONENT SYSTEM

PHASE DIAGRAMS

POLYMORPHISM

EXPERIMENTAL DETERMINATION OF TRANSITION POINT

THE WATER SYSTEM

THE SULPHUR SYSTEM

TWO-COMPONENT SYSTEMS

THE SILVER-LEAD SYSTEM

THE ZINC-CADMIUM SYSTEM

THE POTASSIUM IODIDE-WATER SYSTEM

THE MAGNESIUM-ZINC SYSTEM

THE FERRIC CHLORIDE-WATER SYSTEM

THE SODIUM SULPHATE-WATER SYSTEM



#### THE STATEMENT

The phase Rule is an important generalization dealing with the behaviour of heterogeneous systems. In general it may be said that with the application of *phase rule* it is possible to predict qualitatively by means of a diagram the effect of changing pressure, temperature and concentration on a heterogeneous system in equilibrium. This relationship governing all heterogeneous equilibria was first discovered as early as 1874 by an American physicist Willard Gibbs. **Gibb's Phase Rule** is free from flaws and limitations which are a common feature of all other generalizations of Physical Chemistry based on hypothetical assumptions as to the nature of the constitution of matter. It may be stated mathematically as follows :

### F = C - P + 2

where F is the number of *degrees of freedom*, C is the number of *components* and P is the number of *phases* of the system. The terms 'phase', 'component', and 'degree of freedom' involved in the statement of the Phase Rule have a special significance and a clear understanding of these terms is essential before we proceed further with the subject.

#### WHAT IS MEANT BY A 'PHASE' ?

A phase may be defined as : **any homogeneous part of a system having all physical and chemical properties the same throughout.** A system may consist of one phase or more than one phases.

- (1) A system containing only liquid water is **one-phase** or **1-phase system** (P = 1)
- (2) A system containing liquid water and water vapour (a gas) is a **two-phase** or **2-phase system** (P=2).
- (3) A system containing liquid water, water vapour and solid ice is a **three-phase** or **3-phase** system.

A system consisting of one phase only is called a homogeneous system.

A system consisting of two or more phases is called a heterogeneous system.

#### **Explanation of the Term 'Phase'**

Ordinarily three states of matter-gas, liquid, and solid are known as phases. However in *phase rule*, **a uniform part of a system in equilibrium is termed a 'phase'.** Thus a liquid or a solid mixture could have two or more phases.

Let us consider a few examples to understand the meaning of the term phase as encountered in phase rule.

(1) **Pure substances.** A pure substance (solid, liquid, or gas) made of one chemical species only, is considered as one phase. Thus oxygen  $(O_2)$ , benzene  $(C_6H_6)$ , and ice  $(H_2O)$  are all 1-phase systems. *It must be remembered that a phase may or may not be continuous.* Thus, whether ice is present in one block or many pieces, it is considered one phase.

(2) **Mixtures of gases.** All gases mix freely to form homogeneous mixtures. Therefore any mixture of gases, say  $O_2$  and  $N_2$ , is a 1-phase system.

(3) **Miscible liquids.** Two completely miscible liquids yield a uniform solution. Thus a solution of ethanol and water is a 1-phase system.

(4) **Non-miscible liquids.** A mixture of two non-miscible liquids on standing forms two separate layers. Hence a mixture of chloroform  $(CHCl_3)$  and water constitutes a 2-phase system.

(5) **Aqueous solutions.** An aqueous solution of a solid substance such as sodium chloride (or sugar) is uniform throughout. Therefore it is a 1-phase system.

However, a saturated solution of sodium chloride in contact with excess solid sodium chloride is a 2-phase system.

(6) **Mixtures of solids.** (*i*) By definition, **a phase must have throughout the same physical and chemical properties.** Ordinary sulphur as it occurs in nature is a mixture of monoclinic and rhombic sulphur. These allotropes of sulphur consist of the same chemical species but differ in physical properties. Thus mixture of two allotropes is a 2-phase system.

(*ii*) A mixture of two or more chemical substances contains as many phases. Each of these substances having different physical and chemical properties makes a separate phase. Thus a mixture of calcium carbonate (CaCO<sub>3</sub>) and calcium oxide (CaO) constitutes two phases.

Let us consider the equilibrium system : the **Decomposition of Calcium carbonate.** When calcium carbonate is heated in a closed vessel, we have

$$\begin{array}{ccc} CaCO_3 & \longleftarrow & CaO & + & CO_2 \\ (solid) & (solid) & (gas) \end{array}$$

There are two solid phases and one gas phase. Hence it is a 3-phase system.

#### WHAT IS MEANT BY 'COMPONENTS'?

A system 'C' in the *Phase Rule equation* stands for the number of components of a system in equilibrium. The term component may be defined as : the least number of independent chemical constituents in terms of which the composition of every phase can be expressed by means of a chemical equation.

#### **Explanation of the Term 'Component'**

To understand the above definition and to use it for finding the number of components of a system, remember that :

- (a) The chemical formula representing the composition of a phase is written on LHS.
- (b) The rest of the chemical constituents existing independently in the system as represented by chemical formulas are placed on RHS.
- (c) The quantities of constituents on RHS can be made minus (-) or zero (0) to get at the composition of the phase on LHS.

Now let us proceed to discuss the number of components of some systems.

(1) Water and sulphur systems are 1-component systems. Water system has three phases : *ice, water,* and *water vapour.* The composition of all the three phases is expressed in terms of one chemical individual  $H_2O$ . Thus water system has one component only.

Sulphur system has four phases : rhombic sulphur, monoclinic sulphur, liquid sulphur and sulphur vapour. The composition of all these phases can be expressed by one chemical individual sulphur (S). Hence it is a 1-component system.

As is clear from above, when all the phases of a system can be expressed in terms of one chemical individual, it is designated as a one-component or 1-component system.

(2) **Mixture of gases.** A mixture of gases, say  $O_2$  and  $N_2$ , constitutes one phase only. Its composition can be expressed by two chemical substances  $O_2$  and  $N_2$ .

**Components** 

#### Phase

Gaseous Mixture =  $x O_2 + y N_2$ 

Hence a mixture of  $O_2$  and  $N_2$  has two components. In general the number of components of a gaseous mixture is given by the number of individual gases present.

(3) Sodium chloride solution. A solution of sodium chloride in water is a 1-phase system. Its composition (xNaCl.yH<sub>2</sub>O) can be expressed in terms of two chemical individuals, sodium chloride and water.

# PhaseComponentsAq. solution of= $NaCl + yH_2O$ sodium chloride

Therefore an aqueous solution of sodium chloride or any other solute is a two-component or 2-component system.

A saturated solution of sodium chloride, in contact with excess solid sodium chloride has two phase, namely aqueous solution and solid sodium chloride. The composition of both phase can be expressed in terms of two chemical individuals NaCl and  $H_2O$ .

Phase		Components
Aq. solution of	=	$x \operatorname{NaCl} + y \operatorname{H}_2 O$
sodium chloride		
olid sodium chloride	=	$NaCl + 0H_2O$

S

Hence a saturated solution of sodium chloride or any other solute in contact with solid solute, is 2-component system.

(4) **Decomposition of Calcium carbonate.** When calcium carbonate is heated in a closed vessel, the following equilibrium system results.

CaCO <sub>3</sub>	<del></del>	CaO	+	$CO_2$
(solid)		(solid)		(gas)

It has three phase : calcium carbonate, calcium oxide, and carbon dioxide. The composition of all the phase can be expressed in terms of any two of the three chemical substances in equilibrium.

Let us select calcium oxide (CaO) and carbon dioxide (CO<sub>2</sub>) as the components. Then we can write,

Phase		Components
CaCO <sub>3</sub>	=	$CaO + CO_2$
CaO	=	$CaCO_3 - CO_2$
$CO_2$	=	CaCO <sub>3</sub> -CaO

Again, selecting calcium carbonate  $(CaCO_3)$  and calcium oxide (CaO) as the components, we have

Phase		Components
CaCO <sub>3</sub>	=	$CaCO_3 + 0 CaO$
CaO	=	$0 \operatorname{CaCO}_3 + \operatorname{CaO}$
$CO_2$	=	$CaCO_3 - CaO$

Thus decomposition of calcium carbonate is a 2-components system.

Furthermore, as is clear from the above examples, by the components of a system is meant the number of chemical individuals and not any particular chemical substances by name.

(5) **Dissociation of Ammonium chloride.** Ammonium chloride when heated in a closed vessel exists in equilibrium with the products of dissociation, ammonia  $(NH_3)$  and hydrogen chloride gas (HCl).

$$NH_4Cl \iff NH_3 + HCl$$
  
(solid) (gas) (gas)

The system consists of two phase, namely, solid  $NH_4Cl$  and the gaseous mixture containing  $NH_3$  and HCl. The constituents of the mixture are present in the same proportion in which they are combined in solid  $NH_4Cl$ . The composition of both the phase can, therefore, be expressed in terms of the same chemical individual  $NH_4Cl$ .

Phase		Components
Solid	=	NH <sub>4</sub> Cl
Gaseous	=	$x \operatorname{NH}_3 + x \operatorname{HCl}$ or $x \operatorname{NH}_4 \operatorname{Cl}$

Thus dissociation of ammonium chloride is a one-component system.

#### **DEGREES OF FREEDOM**

The term **Degree of Freedom** represented by *F* in the phase Rule equation (F = C - P + 2) is defined as follows : the least number of variable factors (concentration, pressure and temperature) which must be specified so that the remaining variables are fixed automatically and the system is completely defined

A system with F = 0 is known as **nonvariant** or having no degree of freedom.

A system with F = 1 is known as **univariant** or having one degree of freedom.

A system with F = 2 is known as **bivariant** or having two degrees of freedom.

#### **Explanation of the Term Degree of Freedom**

A system is defined completely when it retains the same state of equilibrium (or can be reproduced exactly) with the specified variables. Let us consider some examples.

(1) For a pure gas, F = 2. For a given sample of any pure gas PV = RT. If the values of pressure (*P*) and temperature (*T*) be specified, volume (*V*) can have only one definite value, or that the volume (the third variable) is fixed automatically. Any other sample of the gas under the same pressure and temperature as specified above, will be identical with the first one. Hence a system containing a pure gas has two degrees of freedom (F = 2).

(2) For a mixture of gases, F = 3. A system containing a mixture of two or more gases is completely defined when its composition, temperature and pressure are specified. If pressure and temperature only are specified, the third variable *i.e.*, composition could be varied. Since it is necessary to specify three variables to define the system completely, a mixture of gases has three degrees of freedom (F = 3).

(3) For water  $\rightleftharpoons$  water vapour, F = 1. The system water in equilibrium with water vapour, has two variables *temperature* and *pressure*. At a definite temperature the vapour pressure of water can have only one fixed value. Thus if one variable (temperature or pressure) is specified, the other is fixed automatically. Hence the system water has one degree of freedom (F = 1).

(4) For saturated NaCl solution, F = 1. The saturated solution of sodium chloride in equilibrium with solid sodium chloride and water vapour.

NaCl  $\rightleftharpoons$  NaCl-solution  $\rightleftharpoons$  water vapour (solid)

Thus the system is completely defined if we specify temperature only. The other two variables *i.e., the* composition of NaCl-solution (solubility) and vapour pressure have a definite value at a fixed temperature. Hence **the system has one degree of freedom.** 

(5) For ice-water-vapour system, F = 0. In the system ice  $\rightleftharpoons$  water  $\rightleftharpoons$  vapour, the three phases coexist at the freezing point of water. Since the freezing temperature of water has a fixed value, the vapour pressure of water has also a definite value. The system has two variables (temperature and pressure) and both these are already fixed. Thus the system is completely defined automatically, there being no need to specify any variable. Hence it has no degree of freedom (F = 0).

#### **DERIVATION OF THE PHASE RULE**

Consider a heterogeneous system in equilibrium of *C* components in which *P* phases are present. We have to determine the degrees of freedom of this system *i.e.*, the number of variables which must be arbitrarily fixed in order to define the system completely. Since the state of the system will depend upon the temperature and the pressure, these *two variables* are always there. The concentration variables, however, depend upon the number of phases. In order to define the composition of each phase it is necessary to specify the concentration of (C - 1) constituents of each phase, the concentration of the remaining component being determined by difference. For *P* phases, therefore, the total number of concentration variables will be P(C-1) and these along with the two variables mentioned above *viz.*, temperature and pressure, make the total number of the variables of the system equal to [P(C-1)+2].

On **thermodynamic consideration** when a system is in equilibrium, the partial molal free energy of each constituent of a phase is equal to the partial molal free energy of the same constituent in every other phase. Since the partial molal free energy of the constituents of a phase is a function of the temperature, pressure and (C-1) concentration variables, it follows that if there is one component in two phases, it is possible to write one equation amongst the variables and if there is one component in three phases, this fact may be written with the help of *two equations*. In general, therefore, when *P* phases are present, (P-1) equations are available for each component and for *C* components, the total number of equations or variables are C(P-1).

Since the number of equations is equal to the number of variables, the number of unknown

variables or degrees of freedom (F) will be :

$$F = \text{No. of variables} - \text{Number of equations}$$
$$= [P(C-1)+2] - [C(P-1)]$$
$$= PC - P + 2 - PC + C$$
$$= C - P + 2$$
$$F = C - P + 2$$

#### **ONE-COMPONENT SYSTEM**

For a one-component system we can write the phase rule equation as :

$$F = C - P + 2 = 1 - P + 2 = 3 - P$$

Three cases may arise :

Case 1. When only one phase is present,

:. F = 3 - 1 = 2

Thus the system is **bivariant**. It can be completely defined by specifying the two variables, temperature and pressure. Or that, both the temperature and pressure can be varied independently. Therefore **a single phase is represented by an area on P, T-graph**.

Case 2. When two phases are in equilibrium,

F = 3 - 2 = 1

The system then has one degree of freedom and is termed **monovariant**. This means that the pressure cannot be changed independently if we change the temperature. The pressure is fixed automatically for a given temperature. A **two-phase system is depicted by a line on a P, T-graph**.

Case 3. When three phases are in equilibrium,

F = 3 - P = 3 - 3 = 0F = 0

The system has zero degree of freedom and is termed **nonvariant or invariant.** This special condition can be attained at a definite temperature and pressure. The system is, therefore, defined completely and no further statement of external conditions is necessary. A **three-phase system is depicted by a point on the P, T-graph.** At this point the three phases (solid, liquid, vapour) are in equilibrium and, therefore, it is referred to as the **Triple point.** 

#### **PHASE DIAGRAMS**

*.*..

A phase diagram is a **plot showing the conditions of pressure and temperature under which two or more physical states can exist together in a state of dynamic equilibrium.** Fig. 19.1 is a typical phase diagram for a one-component system. The diagram consists of : (*a*) the Regions or Areas; (*b*) the Lines or Curves; and (*c*) the Triple point.

The significance of the characteristic features (Areas, Curves, Triple point) of a phase diagram are discussed below.

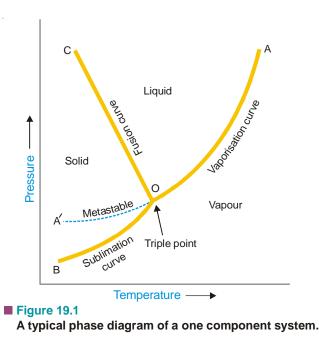
#### (1) **Regions or Areas**

The diagram is divided into three regions or areas which are labelled as 'solid', 'liquid', and 'vapour'. These areas in Fig. 19.1 are *COB*, *COA* and *AOB*. Each of the three areas shows the conditions of temperature and pressure under which the respective phase can exist. Applying the phase rule to the system when only one phase is present, we have

$$F = 1 - 1 + 2 = 2$$

*i.e.*, each single phase has two degrees of freedom.

THE PHASE RULE 703



Thus **each area of phase diagram represents a bivariant system.** At conditions wholly within one of the three areas, both the variables (pressure and temperature) can be varied independently without causing a change in the state of equilibrium. Therefore in order to define the condition of the phase both pressure and temperature must be stated.

#### (2) Lines or Curves

There are three lines or curves separating the regions or areas. These **curves show the conditions of equilibrium between any two of the three phases** *i.e.*, solid/liquid, liquid/vapour, solid/vapour.

- (*a*) Solid/liquid line (*OC*) which represents the equilibrium *Solid* ⇒ *Liquid*, is referred to as the **Melting curve** or **Fusion curve**.
- (b) Liquid/vapour line (OA) which represents the equilibrium  $Liquid \rightleftharpoons Vapour$ , is referred to as the **Vapour Pressure curve** or **Vaporisation curve** for the liquid.
- (c) Solid/vapour line (*OB*), which represents the equilibrium *Solid*  $\rightleftharpoons$  *Vapour*, is referred to as the **Sublimation curve**.

Applying phase rule to a one-component two-phase system.

$$F = C - P + 2 = 1 - 2 + 2 = 1$$

Thus phase rule predicts that the two phase equilibria stated above will have one degree of freedom. Along any of three lines on the phase diagram when one variable (pressure or temperature) is specified, the other is fixed automatically.

#### (3) Triple Point

The *three* boundary lines enclosing the *three areas* on the phase diagram intersect at a common point called the *Triple point*. A triple point shows the conditions under which all the three phases (solid, liquid, vapour) can coexist in equilibrium. Thus the system at the triple point may be represented as :

Solid  $\implies$  Liquid  $\implies$  Vapour

Applying the phase rule equation, we have

F = C - P + 2 = 1 - 3 + 2 = 0

which predicts that the system has no degree of freedom.

At the triple point both pressure and temperature on the diagram are fixed and, therefore, the system is nonvariant. This implies that if we try to change temperature or pressure, the equilibrium will be disturbed. For example, if we lower the pressure on the system, all the liquid will vaporise, leaving only two phases.

In case of water system, the temperature and pressure for the triple point are 0.0076° and 4.58 mm Hg respectively.

#### **Metastable Equilibrium**

The vapour pressure curve AO of the liquid phase terminates at O, when the liquid freezes (or solidifies). However by careful cooling of the liquid under conditions that crystals do not form, the curve AO can be extended to A'. This means that the liquid can be cooled far below the freezing point or 'supercooled' without separation of the crystals. The supercooled liquid is in an unstable condition. On the slightest disturbance as introduction of a seed crystal, the entire liquid solidifies rapidly. Thus the dashed curve OA' represents a **metastable equilibrium**,

Supercooled Liquid  $\Longrightarrow$  Vapour

This system at once reverts to the true stable system

Solid = Vapour

under suitable conditions. It is noteworthy that the dashed curve of the metastable liquid lies above the normal sublimation curve (*BO*). This implies that **the vapour pressure of the metastable phase is always higher than that of the stable phase at the same temperature.** 

#### POLYMORPHISM

The occurrence of the same substance in more than one crystalline forms is known as **Polymorphism.** This phenomenon is shown by both elements and compounds. In the case of elements the term **allotropy** is often used. The individual crystalline forms of an element are referred to as **polymorphs** or **allotropes.** Rhombic and monoclinic sulphur are two polymorphs or allotropes of sulphur. The polymorphic or allotropic forms of an element have distinct physical properties and constitute separate phases.

Allotropy can be divided into three types : Enantiotropy, Monotropy and Dynamic allotropy.

#### (1) Enantiotropy

In some cases one polymorphic form (or allotrope) can change into another at a definite temperature when the two forms have a common vapour pressure. This temperature is known as the **transition temperature**. One form is stable above this temperature and the other form below it. When the change of one form to the other at the transition temperature is reversible, the phenomenon is called enantiotropy and the polymorphic forms enantiotropes. For example, rhombic sulphur ( $\alpha$ -Sulphur) on heating changes to monoclinic sulphur ( $\beta$ -Sulphur) at 95.6° C (transition temperature). Also, monoclinic sulphur, on cooling, again changes to rhombic sulphur at 95.6°C. That is,

#### 95.6°C

 $\alpha$ -Sulphur  $\Longrightarrow$   $\beta$ -Sulphur

Thus  $\alpha$ -Sulphur and  $\beta$ -Sulphur are enantiotropic.

#### (2) Monotropy

It occurs when one form is stable and the other metastable. **The metastable changes to the stable form at all temperatures and the change is not reversible.** Thus there is no transition temperature as the vapour pressures are never equal. This type of polymorphism is exhibited by phosphorus,

White phosphorus  $\longrightarrow$  Red phosphorus

Another example is graphite and diamond, graphite being stable and diamond metastable, although the change is infinitely slow.

#### (3) Dynamic allotropy

Some substances have several forms which can coexist in equilibrium over a range of temperature. The amount of each is determined by the temperature. The separate forms usually have different molecular formulae but the same empirical formula. This form of allotropy, known as dynamic allotropy, resembles enantiotropy in that it is reversible but there is no fixed transition point.

An example of dynamic allotropy is provided by liquid sulphur which consists of three allotropes  $S_{\mu}$ ,  $S_{\pi}$  and  $S_{\lambda}$ .

 $S_{\mu} \iff S_{\pi} \iff S_{\lambda}$ These three forms of sulphur differ in molecular structure.  $S_{\lambda}$  is  $S_8, S_{\pi}$  is  $S_4$  while formula of  $S_{\mu}$  is not known. The composition of the equilibrium mixture at 120°C and 444.6°C (b.p. of sulphur) is :

120°C	S <sub>11</sub> 0%	$S_{\pi} 3.7\%$	S <sub>λ</sub> 96.3%
444.6℃	S <sub>u</sub> 37%	$S_{\pi}^{''} 4\%$	$S_{\lambda}$ 59%

#### **EXPERIMENTAL DETERMINATION OF TRANSITION POINT**

The temperature at which a polymorphic substance changes from one form to another, is known as the transition temperature or transition point. For example, rhombic variety of sulphur is converted to the monoclinic form of sulphur at 95.6° C at atmospheric pressure. The transition temperature in a particular case can be determined by measuring a change in physical properties such as colour, density, solubility, etc.

#### (1) Colour change

If a little mercury (II) iodide is placed in a melting point tube attached to a thermometer and heated in some form of apparatus (e.g., electrical heater), it is possible to record temperature at which the red mercury (II) iodide changes to the yellow form.

#### (2) Density change

As rhombic sulphur changes to monoclinic sulphur, there is a decrease in density and, therefore, an increase in volume. The change in volume is employed to measure the transition temperature by using an apparatus known as **Dilatometer** shown in Fig. 19.2.

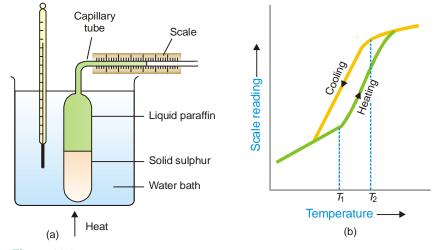


Figure 19.2

(a) A dilatometer; (b) Change in volume plotted against temperature recorded with a dilatometer.

Some powdered rhombic sulphur is placed in the glass bulb and liquid paraffin (an inert liquid) is introduced above the sulphur. The apparatus is then immersed in a heating water-bath, the temperature of which is raised. The scale reading and the temperature is recorded every minute. A plot of liquid level in the capillary against temperature gives a curve as in Fig. 19.2 (*b*). On cooling of the dilatometer, reverse changes take place but due to thermal lag the curve assumes the form shown in the figure. The transition temperature is taken as the mean of the respective temperatures where expansion starts ( $T_1$ ) and contraction begins ( $T_2$ ).

#### (3) Solubility change

Two forms of the same substance have different solubilities but at the transition point they have identical solubility. Thus if solubility-temperature graph is plotted for the two forms, it is found to consist of two parts with a sharp break. While one part represents the solubility curve for one form, the second part represents that for the other. At the meeting point of the two curves, the solubility of the two forms is the same and it indicates the transition temperature. For example, in the diagram for the system sodium sulphate-water, the solubility curves of  $Na_2SO_4$  (rhombic) and  $Na_2SO_4$ .10H<sub>2</sub>O meet at 32.2°C. Thus 32.2°C is the transition temperature where  $Na_2SO_4$ .10H<sub>2</sub>O changes to  $Na_2SO_4$ .

#### (4) Cooling curve method

There is often an evolution or absorption of heat when one form passes to the other. Suppose that form *A* is converted into form *B* on heating. Now let *B* be allowed to cool and a curve obtained by plotting the temperature against the time. The otherwise steady curve has a distinct break at a temperature corresponding to the transition point because here heat is evolved from *B*.

This method is suitable for determining the transition temperature between different hydrates of a salt or between a hydrate and an anhydrous salt (*e.g.*,  $Na_2SO_4$ .10H<sub>2</sub>O to  $Na_2SO_4$ ), or for different forms of a metal.

#### THE WATER SYSTEM

Under normal conditions the system 'water' is a **three-phase**, **one-component system**. The three phases involved are *liquid water*, *ice*, *water vapour*. All these phases can be represented by one chemical entity  $H_2O$  and hence one component of the system. The number of phases which can exist in equilibrium any time depends on the conditions of temperature and pressure. The phase diagram or *PT*-graph of the system/ water/ice/vapour is shown in Fig. 19.3. The **salient features of the phase diagram** are listed below.

- (1) The Curves OA, OB, OC
- (2) The Triple Point O
- (3) The Areas AOC, AOB, BOC

Let us proceed to discuss the significance of each of these features.

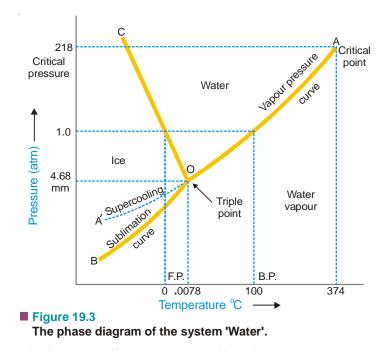
#### (1) The Curves OA, OB, OC

These three curves meet at the point *O* and divide the diagram into three regions or areas.

**Curve** *OA*, **the Vapour Pressure curve of Water.** It represents the vapour pressure of liquid water at different temperatures. The two phases *water* and *water vapour* coexist in equilibrium along this curve. The curve *OA* terminates at *A*, the critical point (218 atm, temp. 374°C) when the liquid and vapour are indistinguishable from each other and there is left one phase only. When the vapour pressure is equal to one-atmosphere, the corresponding temperature, as indicated on the phase diagram is the boiling point (100°C) of water.

**Curve** *OB*, the Sublimation curve of Ice. It shows the vapour pressure of solid ice at different temperatures. The two phases *solid ice* and *vapour* coexist in equilibrium along this curve. At the lower limit the curve *OB* terminates at absolute zero  $(-273^{\circ}C)$  where no vapour exists.

THE PHASE RULE 707



**Curve** *OC*, **the Fusion curve of Ice.** It depicts the effect of pressure on the melting point of ice. Here *ice* and *water* coexist in equilibrium. The fact that *OC* slopes to the left indicates that the melting point of ice decreases with increase of pressure. Since ice melts with decrease in volume by Le Chatelier's principle the melting point is lowered by an increase of pressure. It may be noted that the 1.0 atmosphere line meets the fusion curve at 0°C which is the normal melting point of ice.

Along the curves *OA*, *OB*, *OC* there are two phases in equilibrium and one component. Therefore,

$$F = C - P + 2 = 1 - 2 + 2 = 1$$

Hence each two-phase system :

water/water vapour represented by OA

ice/water vapour represented by OB

ice/water represented by OC

has one degree of freedom *i.e.*, is monovariant.

#### (2) The Triple point 'O'

The curves *OA*, *OB* and *OC* meet at the triple point 'O' where all the three phases *liquid water/ ice/vapour* are in equilibrium. This occurs at 0.0076°C and vapour pressure 4.58 mm Hg. Since there are three phases and one component, we have

$$F = C - P + 2 = 1 - 3 + 2 = 0$$

*i.e.*, the system at the triple point is **nonvariant.** Thus if either pressure or temperature is changed, the three phases would not exist and one of the phases would disappear.

#### (3) Area AOC, AOB, BOC

The areas or regions between the curves show the conditions of temperature and pressure under which a single phase–**ice**, **water or vapour** is capable of stable existence. Thus,

Area AOC represents conditions for the one-phase system water.

Area AOB represents conditions for the one-phase system water vapour.

Area BOC represents conditions for the one-phase system ice.

In all the three areas there being one-phase and one-component, we have

$$F = C - P + 2 = 1 - 1 + 2 = 2$$

Thus each system *water, water vapour,* or *ice* has 2 degrees of freedom *i.e.,* the system is **bivariant.** 

#### (4) Metastable system : Supercooled Water/Vapour System

The vapour pressure curve of water *AO* can be continued past the triple point as shown by the dashed line *OA*'. That is, water can be *supercooled* by carefully eliminating solid particles. The supercooled water/vapour system is metastable (unstable). It at once reverts to the stable system ice/vapour on the slightest disturbance or introducing a crystal of ice.

#### THE SULPHUR SYSTEM

It is a one-component, four-phase system. The four phases are :

- (*a*) Two solid polymorphic forms :
  - (*i*) Rhombic Sulphur ( $S_R$ )
  - (*ii*) Monoclinic Sulphur  $(S_M)$
- (b) Sulphur Liquid  $(S_1)$
- (c) Sulphur Vapour  $(S_v)$

All the four phase can be represented by the only chemical individual 'sulphur' itself and hence one component of the system.

The two crystalline forms of sulphur  $S_R$  and  $S_M$  exhibit enantiotropy with a transition point at 95.6°C. Below this temperature  $S_R$  is stable, while above it  $S_M$  is the stable variety. At 95.6°C each form can be gradually transformed to the other and the two are in equilibrium. At 120°C,  $S_M$  melts. Thus,

$$S_R \xrightarrow{95.61^\circ} S_M \xrightarrow{120^\circ} S_I$$

The phase diagram for the sulphur system is shown in Fig. 19.4. The **salient features of the phase diagram** are described below.

- (i) The six curves AB, BC, CD, BE, CE, EG
- (ii) The three Triple points B, C, E
- (*iii*) The four areas :

ABG marked 'solid Rhombic'

BEC marked 'solid Monoclinic'

- GECD marked 'liquid Sulphur'
- ABCD marked 'Sulphur vapour'

Let us now proceed to discuss the significance of these features :

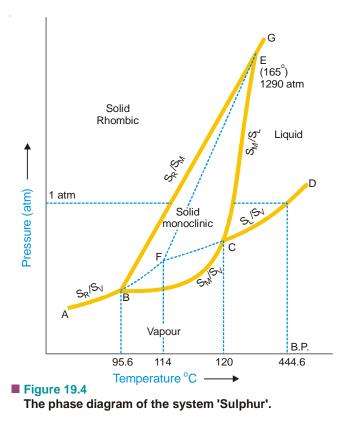
#### (1) The curves AB, BC, CD, BE, CE, EG

These six curves divide the diagram into four areas.

**Curve** *AB*, **the Vapour Pressure curve of**  $S_R$ **.** It shows the vapour pressure of solid rhombic sulphur ( $S_R$ ) at different temperatures. Along this curve the two phases  $S_R$  and sulphur vapour ( $S_V$ ) are in equilibrium. The system  $S_R/S_V$  has one degree of freedom,

$$F = C - P + 2 = 1 - 2 + 2 = 1$$

i.e., it is monovariant.



**Curve** *BC*, the Vapour Pressure curve of  $S_M$ . It shows variation of the vapour pressure of monoclinic sulphur ( $S_M$ ) with temperature.  $S_M$  and  $S_V$  coexist in equilibrium along this curve. The system  $S_M/S_V$  is *monovariant*.

**Curve** *CD*, **the Vapour Pressure curve of**  $S_L$ . It depicts the variation of the vapour pressure of liquid sulphur ( $S_L$ ) with temperature.  $S_L$  and  $S_V$  are in equilibrium along *CD*. The two phase system  $S_L/S_V$  is monovariant. One atmosphere line meets this curve at a temperature (444.6°C) which is the boiling point of sulphur.

**Curve** *BE***, the Transition curve.** It shows the effect of pressure on the transition temperature for  $S_R$  and  $S_M$ . As two solid phases are in equilibrium along the curve, the system  $S_R/S_M$  is *monovariant*. The transformation of  $S_R$  and  $S_M$  is accompanied by increase of volume (density of  $S_R = 2.04$ ;  $S_M = 1.9$ ) and absorption of heat *i.e.*,

$$S_R + Q$$
 (heat energy)  $\Longrightarrow$   $S_M$ 

Thus the increase of pressure will shift the equilibrium to the left (*Le Chatelier's Principle*) and the transition temperature will, therefore, be raised. This is why the line *BE* slopes away from the pressure axis showing thereby that the transition temperature is raised with increase of pressure.

**Curve** *CE***, the Fusion curve of**  $S_M$ **.** It represents the effect of pressure on the melting point of  $S_M$ . The two phases in equilibrium along this curve are  $S_M$  and  $S_L$ . The system  $S_M/S_L$  is *monovariant*. As the melting or fusion of  $S_M$  is accompanied by a slight increase of volume, the melting point will rise by increase of pressure (*Le Chatelier's principle*). Thus the curve *CE* slopes slightly away from the pressure axis. The curve ends at *E* because  $S_M$  ceases to exist beyond this point.

**Curve** *EG*, the Fusion curve for  $S_R$ . Here the two phases in equilibrium are  $S_R$  and  $S_L$ . The number of phases being two, the system  $S_R/S_L$  is *monovariant*.

#### (2) The Triple points B, C, E

**Triple point B.** This is the meeting point of the three curves *AB*, *BC* and *BE*. Three phases, solid  $S_R$ , solid  $S_M$  and  $S_V$  are in equilibrium at the point B. There being three phases and one component, the system  $S_R/S_M/S_L$  is *nonvariant*.

$$F = C - P + 2 = 1 - 3 + 2 = 0$$

At B,  $S_R$  is changed to  $S_M$  and the process is reversible. Thus the temperature corresponding to B is the *transition temperature* (95.6°C).

**Triple point** *C***.** The curves *BC*, CD, CE meet at this point. The three phases in equilibrium are  $S_M$ ,  $S_L$  and  $S_V$ . There being three phases and one component, the system  $S_M/S_L/S_V$  is *nonvariant*. The temperature corresponding to *C* as indicated on the phase diagram is 120°C. This is the melting point of  $S_M$ .

**Triple point** *E*. The two lines *CE* and *BE*, having different inclinations away from the pressure axis, meet at E where a third line *EG* also joins. The three phases  $S_R$ ,  $S_M$  and  $S_L$  are in equilibrium and the system at the point *E* is *nonvariant*. This point gives the conditions of existence of the system  $S_R/S_M/S_L$  at 155°C and 1290 atmospheres pressure.

#### (3) The Areas

The phase diagram of the sulphur system has **four areas** or **regions**. These are labelled as rhombic sulphur, monoclinic sulphur, liquid sulphur and vapour. These represent single phase systems which have two degrees of freedom,

$$F = C - P + 2 = 1 - 1 + 2 = 2$$

That is, each of the systems  $S_R$ ,  $S_M$ ,  $S_L$ , and  $S_V$  are *bivariant*.

#### (4) Metastable Equilibria

The change of  $S_R$  to  $S_M$  takes place very slowly. If enough time for the change is not allowed and  $S_R$  is heated rapidly, it is possible to pass well above the transition point without getting  $S_M$ . In that case, there being three phases ( $S_R$ ,  $S_L$ ,  $S_V$ ) only and one component, the phase diagram, like that of water system, will consist of three curves, one triple point and three areas.

The dashed curve *BF*, the Vapour Pressure curve of metastable  $S_R$ . This is a continuation of the vapour pressure curve *AB* of stable  $S_R$ . The metastable phases  $S_R$  and  $S_V$  are in equilibrium along this curve. It is a *monovariant system*.

The dashed curve CF, the Vapour Pressure curve of supercooled  $S_L$ . On supercooling liquid sulphur, the dashed curve CF is obtained. It is, in fact, the back prolongation of DC. The curve CF represents the metastable equilibrium between supercooled  $S_L$  and  $S_V$ . Thus it may be designated as the vapour pressure curve of supercooled  $S_L$ . It meets the dashed curve BF at F.

The dashed curve *FE*, the Fusion curve of metastable  $S_R$ . The two metastable phases  $S_R$  and  $S_L$  are in equilibrium along this curve and the system is *monovariant*. This shows that the melting point of metastable  $S_R$  is increased with pressure. Beyond *E*, this curve depicts the conditions for the stable equilibrium  $S_R/S_L$  as the metastable  $S_R$  disappears.

The metastable Triple point *F*. At this point, three metastable phases  $S_R$ ,  $S_L$  and  $S_V$  are in equilibrium. The system is a metastable triple point with no degree of freedom. The corresponding temperature is the melting point of metastable  $S_R$  (114°C).

#### **TWO-COMPONENT SYSTEMS**

When a single phase is present in a two-component system, the degree of freedom is three,

$$= 2 - 1 + 2 = 3$$

This means that three variables must be specified in order to describe the condition of the phase. Thus in such a system, in addition to pressure and temperature the concentration of one of the components has also to be given. For graphic representation of these variables, three coordinate axes at right angles to each other would be required. Therefore the phase diagram obtained would be a solid model.

For the sake of having simple plane diagrams we generally consider only two variables, the third one being a constant. For example, for a solid/liquid equilibrium, the gas phase in usually absent and the effect of pressure on the equilibrium is very small. Thus when a two-component system consists of solid and liquid phases only, the effect of pressure may be disregarded. Then it is necessary to take into account the remaining variables *viz.*, temperature and concentration. **Such a solid/liquid system with the gas phase absent is called a condensed system.** 

The experimental measurements of temperature and concentration in condensed systems are usually carried out under atmospheric pressure. Since the degree of freedom in such a case is reduced by one, we may write the **Reduced Phase rule** as

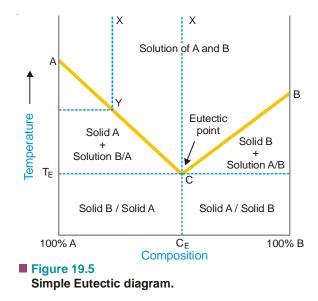
$$F' = C - P + 1$$

where F' gives the remaining degrees of freedom of the system. The reduced phase rule is more convenient to apply to solid/liquid two-component condensed system.

Since the only variables for two-component solid/liquid systems are temperature and composition, the phase diagrams for such systems consist of Temperature-Concentration graphs (*TC graphs*).

#### Simple Eutectic Systems

The general form of the phase diagram of such a 2-component condensed system is shown in Fig. 19.5. Here the two components *A* and *B* are completely miscible in the liquid state, and these solutions on cooling yield only pure *A* or pure *B* as solid phases.



The diagram consists of :

**Curve** *AC*; **the Freezing point curve of** *A***.** The point *A* represents the freezing point of *A*. The curve *AC* shows that the freezing point of *A* falls by the addition of *B* to *A*. Thus along this curve, the solid *A* is in equilibrium with the liquid solution of *B* in *A*.

**Curve** *BC***; the Freezing point curve of** *B***.** The point *B* shows the freezing point of *B*. The curve *BC* exhibits the fall of freezing point by the addition of *A* to *B*. Along this curve, the solid *B* is in equilibrium with the liquid solution of *A* in *B*.

Applying the reduced phase rule equation to the equilibria represented by the curve AC and CB *i.e.*, solid A/solution and solid B/solution respectively, we have

$$F = C - P + 1 = 2 - 2 + 1 = 1$$

The degree of freedom is one *i.e.*, both equilibria are monovariant.

**The Eutectic point** *C***.** The two curves *AC* and *BC* meet at the point *C*. Here both the solids *A* and *B* must be in equilibrium with the solution phase (solution of *A* and *B*). The number of phases is 3. By applying the reduced phase rule equation, we have

$$F' = C - P + 1 = 2 - 3 + 1 = 0$$

Thus the system represented by the point *C* is *nonvariant*. In other words, both the temperature and composition of the system solid *A*/solid *B*/solution are fixed.

The mixture of components A and B as at point C melts at the lowest temperature  $T_E$  indicated on the graph. The *point* C is therefore, called **the Eutectic point** (Greek *eutectos* = easy melting). The corresponding composition ( $C_E$ ) and temperature ( $T_E$ ) are known as the **eutectic composition** and the **eutectic temperature** respectively of the system.

The eutectic mixture, although it has a definite melting point, is not to be regarded as a compound. The reasons are : (*i*) the components are not in stoichiometric proportions; and (*ii*) on examination under a microscope these reveal the existence of separate crystals of the components.

The Area above the curves AC and BC. Here the two components A and B are present as *liquid* solutions of varying compositions. As a homogeneous solution of A and B constitutes one phase only, this system is *bivariant*.

$$F = C - P + 1 = 2 - 1 + 1 = 2$$

Therefore to define the system at any point in this area, both temperature and composition have to be specified.

#### Effect of Cooling

When the A/B solution at any point in the area above ACB is cooled, the cooling dashed line meets the curve AC, say at Y. Here solid A separates and the equilibrium shifts down along the curve AC. The change of composition and temperature continues till the eutectic point C is reached when solid B also separates. Thus in the area below AC and above  $T_E$  line, there exist two phases *viz.*, solid A and solution A/B, and the system is *bivariant*. Similarly, cooling of solution B/A on the other side of eutectic, on reaching the curve BC would yield solid B/solution system. Thus the area below BCup to  $T_E$  line would represent solid B and solution.

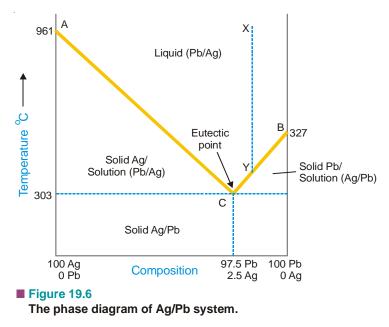
If the solution just above the eutectic point is cooled, a solid mixture (*eutectic mixture*) of eutectic composition *CE*, will be obtained straightaway.

Since below  $T_E$  line no liquid can exist, the entire area below this line would represent the system solid A/solid B.

#### THE SILVER-LEAD SYSTEM

This system has **two components** and **four phases.** The phases are : (*i*) solid silver; (*ii*) solid lead; (*iii*) solution of molten silver and lead; and (*iv*) vapour.

The boiling points of silver and lead being considerably high, the vapour phase is practically absent. Thus Ag/Pb is a condensed system with three phases. In such a case, pressure can have no effect on the system. Therefore we need consider only the two remaining variables, namely the temperature (T) and concentration (C). The complete TC diagram of the system Ag/Pb is shown in Fig. 19.6.



#### The salient features of the diagram are :

- (a) Two curves, AC and BC
- (b) Eutectic point, C
- (c) Three areas : (i) above ACB; (ii) below AC; (iii) below BC

**Curve AC; the Freezing point curve of Ag.** *A* represents the freezing point or melting point of solid silver (961°C) and the curve *AC* shows that the addition of lead lowers the melting point along it. The phases in equilibrium along *AC* are solid silver and solution of silver and lead. Applying the reduced phase rule equation

$$F' = C - P + 1 = 2 - 2 + 1 = 1$$

Thus the system Ag/solution is monovariant.

**Curve B; the Freezing point curve of Pb.** *B* represents the melting point of solid lead (327°C) and the curve *BC* shows that the melting point is lowered by addition of silver. The phases in equilibrium along *BC* are solid lead and solution. The system is *monovariant*.

**The Eutectic point** *C***.** The curves *AC* and *BC* intersect at *C*, which is called the *eutectic point*. Here three phases solid Ag, solid Pb, and solution are in equilibrium. Applying the reduced phase rule equation

$$F' = C - P + 1 = 2 - 3 + 1 = 0$$

Thus the system Ag/Pb/solution at *C* is *nonvariant*. Both the variables, temperature ( $303^{\circ}$ C) and composition (97.5% Pb, 2.5% Ag) are fixed. If you raise the temperature above the eutectic temperature, the solid phases Ag and Pb disappear and if you cool below it, you will land in the solid Ag/Pb area where solution phase is nonexistent.

The Area above AOC. This region represents the single phase system, the solution of molten Ag and Pb. Applying the reduced phase rule equation, we have

 $F' \,=\, C - P + 1 = 2 - 1 + 1 = 2$ 

Thus the system solution Ag/Pb is bivariant.

The area below AC represents the phases Ag + solution, while that below BC the phases Pb + solution. The area below the temperature 303°, represents solid Ag + solid Pb. All these areas

have two phases and one degree of freedom,

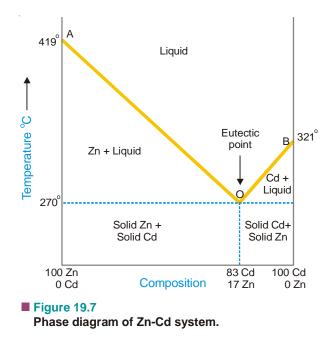
F = C - P + 1 = 2 - 2 + 1 = 1

#### Pattinson's Process for the Desilverisation of Argentiferous Lead

This process of recovery of silver from argentiferous lead is based on the facts contained in the diagram (Fig. 19.6). The argentiferous lead containing small amount of silver (less than 0.1%) is melted well above the melting temperature of pure lead ( $327^{\circ}$ C). Let the point *X* represent the system 'molten lead' on the diagram. It is then allowed to cool when the temperature of the melt falls along the dashed line *XY*. As the temperature corresponding to *Y* on the curve *BC* is reached solid lead begins to separate and the solution would contain relatively larger amount of silver. On further cooling, more of lead separates and we travel along the curve *BC* until the eutectic point *C* is reached. Lead is continuously removed by means of ladles and the percentage of silver in the melt goes on increasing. At *C*, an alloy containing 2.5% Ag and 97.5% *Pb* is obtained. This is treated for the recovery of silver profitably.

#### **THE ZINC-CADMIUM SYSTEM**

This is another example of a metal/metal system with a eutectic. The phase diagram is shown in Fig 19.7 which is similar to the one for silver/lead system. It consists of :



**Curve** *AO*; **the Freezing point curve of Zinc.** *A* represents the freezing point (or melting point) of zinc (419°C). The curve *AO* shows that the melting point of zinc is lowered by the addition of cadmium. The phases in equilibrium along *AO* are solid zinc and liquid solution of zinc and cadmium. Applying the reduced phase rule equation.

$$F' = C - P + 1 = 2 - 2 + 1 = 1$$

Thus the system solid zinc/solution is monovariant.

**Curve** *BO*; **the Freezing point curve of Cadmium.** The point *B* represents the melting point of cadmium (321°C). The curve *BO* shows the fall of melting point of cadmium on the addition of zinc. Along this curve, solid cadmium is in equilibrium with the liquid solution of zinc and cadmium.

Applying the reduced phase rule equation to the equilibrium cadmium/solution,

$$' = C - P + 1 = 2 - 2 + 1 = 1$$

Thus the degree of freedom is one and the equilibrium is monovariant.

F

The Eutectic point *O*. The curves *AO* and *BO* meet at *O*. Here, solid zinc, solid cadmium and solution are in equilibrium. The number of phases is, therefore, three.

$$F = C - P + 1 = 2 - 3 + 1 = 0$$

Thus the system at point O is *nonvariant*. The point O is called the **eutectic point**. Both the temperature and composition being fixed, the system has no degree of freedom. The eutectic temperature is 270° and the eutectic composition is 83% cadmium 17% zinc.

The Area above AO. In this area, both the components zinc and cadmium are present as liquid solution of varying composition. The solution of the two metals being homogeneous, constitutes one phase only. Thus the system represented by the area above AO is *bivariant*.

$$F = C - P + 1 = 2 - 1 + 1 = 2$$

The Area above *BO*. In this area, zinc and cadmium exist as liquid solution. The composition of the solution is indicated on the composition axis. The liquid solution, regardless of its composition, represents one phase only. Thus the system in the area above *BO* is *bivariant*.

$$F = C - P + 1 = 2 - 1 + 1 = 2$$

The effect of cooling. If the solution in the area above AO is cooled, zinc separates as the curve itself is reached. This continues till the point O when the solid eutectic mixture (83% Cd + 17% Zn) separates. Similarly, the solution above BO on cooling allows the separation of cadmium. This continues till the point O is reached at 270°C and eutectic mixture separates. As clear from the diagram, the area below the curve AO represents zinc and solution; the area below BO shows cadmium and solution. The area below the eutectic temperature represents the system solid zinc/ solid cadmium.

#### **POTASSIUM IODIDE-WATER SYSTEM**

It has **four phases** : (*i*) Solid KI ; (*ii*) Solution of KI in water ; (*iii*) Ice; and (*iv*) Vapour. Only two chemical constituents KI and  $H_2O$  being necessary to depict the composition of all the four phases, it is a **two-component system**.

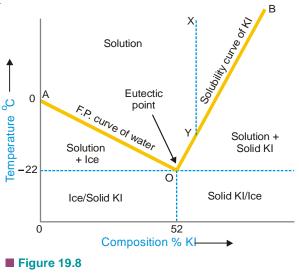
Since the conditions for the existence of the various phases are studied at atmospheric pressure the vapour phase is ignored and the system  $\text{KI-H}_2\text{O}$  is regarded as a *condensed system*. Pressure being constant, the two variables, temperature and concentration will be considered. The *TC* diagram of the system is shown in Fig. 19.8. It consists of :

- (a) The Curves AO and OB
- (b) The Eutectic Point O
- (c) The area above AOB and the areas below the curves OA and BO

**The Curve** AO; **the Freezing point curve of Water.** The point A represents the freezing point of water or the melting point of ice (0°C) under normal conditions. The curve AO shows that the melting point of ice falls by the addition of solid KI. As more and more of KI is added, the concentration of solution and the melting temperature changes along the curve AO. The phases in equilibrium along the curve AO are ice and solution. Applying the reduced phase rule equation to the condensed system ice/solution, we have

$$F' = 2 - 2 + 1 = 1$$

Thus the system is monovariant.



#### The phase diagram of the system KI-H<sub>2</sub>O.

**The Eutectic point.** The lowest point attainable by the addition of KI along the curve *OA* is *O*. Here the solution becomes saturated with KI and the solid KI appears as the third phase. This point is termed the *Eutectic Point* or *Cryohydric Point* as one of the components in the system is water. Applying the reduced phase rule equation to the system ice/solid KI/solution at point *O*.

$$F' = 2 - 3 + 1 = 0$$

Hence the system is *nonvariant*. That is, both the temperature  $(-22^{\circ}C)$  and composition (52% KI + 48% ice) are fixed.

The Curve *BO*; the Solubility curve of KI. At *O*, the solution is saturated with *KI*. Thus the curve *BO* depicts the effect of temperature on the concentration of saturated solution or the solubility of KI. The phases in equilibrium along the curve are solid KI and solution. Applying the reduced phase rule equation, we have

$$F = C - P + 1 = 2 - 2 + 1 = 1$$

That is, the condensed system solid KI/solution is monovariant.

The Area above AOB. It represents the single phase system 'solution'. Applying the phase rule equation,

$$F \,=\, C - P + 1 = 2 - 1 + 1 = 2$$

Therefore the system is bivariant.

As labelled in the diagram, the area below *AO* shows the existence of ice and solution, while the area below *BO* depicts the presence of solid KI and solution. Below the eutectic temperature line, there can exist ice and solid KI only.

#### **Cooling Produced by Freezing Mixtures**

KI-H<sub>2</sub>O is a typical eutectic system with a salt and water as components. Many other salts as sodium chloride, sodium nitrate, ammonium chloride and ammonium nitrate constitute eutectic systems with water and form similar phase diagrams as shown in Fig. 19.8. The facts contained in this diagram explain the **theory of freezing mixtures** which are obtained by mixing salt and ice.

When we add a salt, common salt (NaCl) to melting ice, we follow along the curve AO. Thus the addition of salt to the system ice/water produces a continued lowering of temperature until the eutectic point O is reached. Thus the lowest temperature attained in this way will be the eutectic

THE PHASE RULE 717

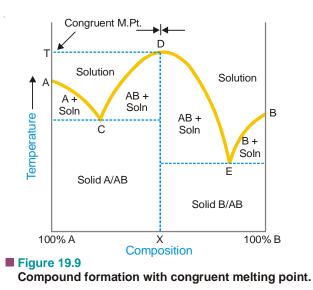
temperature ( $-22.0^{\circ}$ C). Alternatively, we may start with a concentrated solution of the salt represented by point *X* on the phase diagram. As we withdraw heat by adding ice, we travel along the dashed line *XY*. At *Y* which lies on the solubility curve *BO*, the solution becomes saturated with the salt. On further withdrawing heat, we go along with the curve *BO* until the eutectic point is reached. Thus the same minimum temperature can be attained with a freezing mixture, whether we add salt to ice or ice to salt solution. The eutectic temperatures of some salt/ice systems are listed below.

<b>Eutectic Temperature</b>
−16.0°C
-22.0°C
-2.6°C
-18.1°C
−11.4°C

#### Systems in which two components form a solid compound

So far we have studied systems in which the two components exist as separate entities whether in the solid or solution phase. There are a number of systems known, in which two metals form an *intermetallic compound*, or a salt and water form a *solid hydrate*.

Let us consider a general case with two components *A* and *B* which form a stable compound *AB*. The phase diagram for such a system will be of the type shown in Fig. 19.9.



The system will involve three solid phases, *A*, *B* and *AB*. The fourth phase will be a liquid (or solution) containing varying concentration of *A* and *B*. There are three freezing point or melting point curves *viz.*, *AC*, *CDE* and *EB*. The various phases in equilibrium along these curves and in different regions are labelled in the phase diagram.

#### What is Congruent Melting Point?

Along the freezing point curve *CDE* of the compound *AB*, solid *AB* is in equilibrium with the solution phase. At the maximum point D of this curve, the composition of the solid compound and the liquid phase in contact is the same, which is indicated by X on the composition axis. The corresponding temperature T, therefore, coincides with the melting point of the compound *AB*.

When the solid compound *AB* and the liquid phase have identical composition at the maximum point on the freezing point curve, the corresponding temperature is said to be the Congruent Melting Point of the compound.

At point *D* since both the phases have the same composition, the system has one component only. Hence it is *nonvariant*.

$$F = C - P + 1 = 1 - 2 + 1 = 0$$

The diagram in Fig. 19.9 has the appearance of two simple eutectic diagrams joined together at the position of arrows. The diagram to the left represents the eutectic system A/AB, while that on the right the system AB/B. The phase diagram of the system Zinc-Magnesium is exactly of the type shown in Fig. 19.9.

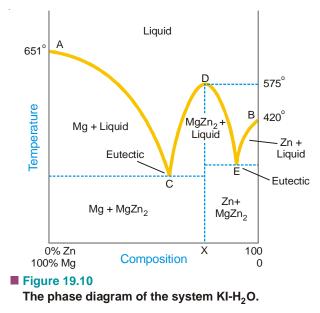
The salt-water systems often involve the formation of several compounds (hydrates). For example, the system Ferric chloride-Water forms as many as four hydrates. Thus the composite phase diagram could be regarded as made of four simple eutectic diagrams.

Some common 2-component systems involving the formation of one or more compounds with congruent melting points are discussed below.

#### THE MAGNESIUM-ZINC SYSTEM

It is a typical 2-component system which involves the formation of an intermetallic compound  $MgZn_2$ . It has four phases : solid magnesium (Mg), solid zinc (Zn), solid  $MgZn_2$  and the liquid solution of Mg and Zn.

The complete phase diagram of the system magnesium-zinc is shown in Fig. 19.10. It appears to be made of two simple eutectic diagrams. The one toward the left represents the eutectic system Mg-MgZn<sub>2</sub>, while the one to the right the system Zn-MgZn<sub>2</sub>.



The curves AC, CDE and BE. AC is the freezing point curve of magnesium; BE is the freezing point curve of zinc; and CDE is that of the compound  $MgZn_2$ .

The curve AC shows that the melting point of magnesium (651°C) is lowered on the addition of zinc. This continues until the point C is reached. Here a new phase, solid MgZn<sub>2</sub> appears.

The curve *CD* shows the increase of concentration of zinc in the melt with the rise of temperature. At the maximum point *D*, the composition of the melt and the solid compound becomes the same *i.e.*,  $MgZn_2$ . The point D, therefore, represents the melting point of  $MgZn_2$  (575°C). The curve DE now shows the lowering of the melting point with the addition of zinc until the lowest point is attained. Here solid zinc appears.

The curve *BE* exhibits that the melting point of zinc (420°C) falls with the addition of magnesium until the point *E* is reached.

Along the freezing point curves AC, CDE and BE, there are two phases in equilibrium viz, one solid phase (Mg, Zn, or MgZn<sub>2</sub>) and the other liquid phase. Applying the reduced phase rule equation, we have

$$F = C - P + 1 = 2 - 2 + 1 = 1$$

This shows that the system Mg/liquid, Zn/liquid and MgZn<sub>2</sub>/liquid are all monovariant.

**Eutectic points** *C* **and** *E***.** There are two eutectic points in the phase diagram. The systems at the points *C* and *E* have two components and three phases in equilibrium.

#### **Phases Present**

C Solid Mg, solid MgZn<sub>2</sub>, Liquid
 E Solid Zn, solid MgZn<sub>2</sub>, Liquid

These systems are, therefore, nonvariant.

$$F = C - P + 1 = 2 - 3 + 1 = 0$$

**Congruent Melting Point.** As already stated, the composition of the compound  $MgZn_2$  and the melt at *D* is identical. The corresponding temperature is the *congruent melting point* of the compound. Here the system has two phases *viz.*, the solid compound and the melt. Both these can be represented by one component (MgZn<sub>2</sub>). Therefore the system at D is *nonvariant*,

$$F = C - P + 1 = 1 - 2 + 1 = 0$$

The Areas. The area above the curves AC, CDE and BE represents the solution of magnesium and zinc (the melt). The single phase system at any point in this area is *bivariant*.

The phases present in the other regions of the phase diagram are as labelled.

#### THE FERRIC CHLORIDE–WATER SYSTEM

This provides an example of a 2-component system in which many compounds (hydrates) are formed. It is a composite system made of several simple eutectic systems.

Seven-phase condensed system. Ferric chloride (Fe<sub>2</sub>Cl<sub>6</sub>) forms four stable crystalline hydrates :

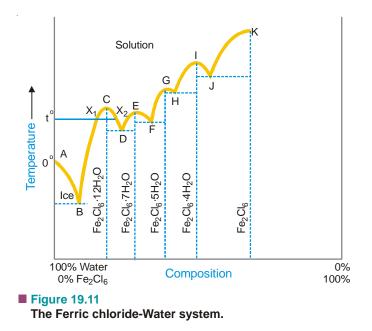
Formula	Abbreviated Name	Abbreviated Formula
Fe <sub>2</sub> Cl <sub>6</sub> .12H <sub>2</sub> O	Dodecahydrate	12H <sub>2</sub> O
Fe <sub>2</sub> Cl <sub>6</sub> .7H <sub>2</sub> O	Heptahydrate	$7H_2O$
Fe <sub>2</sub> Cl <sub>6</sub> .5H <sub>2</sub> O	Pentahydrate	5H <sub>2</sub> O
Fe <sub>2</sub> Cl <sub>6</sub> .4H <sub>2</sub> O	Tetrahydrate	$4H_2O$

The other three phases involved are ice, anhydrous ferric chloride and solution. Since all measurements of temperature and concentration are made at atmospheric pressure, the vapour phase is ignored and the system  $Fe_2Cl_6/H_2O$  is considered a **condensed system**.

**Two components.** As the composition of all the seven phases can be represented by the constituents  $Fe_2Cl_6$  and  $H_2O$ , it is a two-component system.

#### Phase Diagram of Fe<sub>2</sub>Cl<sub>6</sub>/H<sub>2</sub>O System

The phase diagram of the ferric chloride-water system is shown in Fig. 19.11.



**The Curves.** The point *A* represents the normal freezing point of water. The curve *AB* shows the lowering of freezing point on the addition of ferric chloride and hence is named as the **freezing point curve of water.** The freezing point falls till the point *B* is reached where a new phase  $Fe_2Cl_6.12H_2O$  separates. Now as the temperature is raised and more of  $Fe_2Cl_6$  is added, we travel along the curve *BCD*.  $Fe_2Cl_6.12H_2O$  and saturated solution are in equilibrium along this curve which is, therefore, called the **solubility curve of dodecahydrate.** It will be noted that both the increase as also the decrease in the proportion of  $Fe_2Cl_6$  in the solution at *C* will cause a lowering of solubility. Thus at a temperature such as  $t^o$ , the  $12H_2O$  has two distinct solubilities in water,  $X_1$  and  $X_2$ . **This phenomenon of having two solubilities at the same temperature, characteristic of systems producing solid compounds, is called retroflex solubility.** 

The solubility curve *BCD* of  $12H_2O$  terminates at *D* where another hydrate  $7H_2O$  separates. The curve *DEF* is the solubility curve of the heptahydrate. At *F*, the  $5H_2O$  appears and *FGH* is its solubility curve. At *H*,  $4H_2O$  separates and *HIJ* is its solubility curve. At *J*, solid ferric chloride (Fe<sub>2</sub>Cl<sub>6</sub>) appears and *JK* is the solubility curve of the anhydrous salt.

Along the curves *AB*, *BCD*, *DEF*, *FGH*, *HIJ* and *JK*, one solid phase and one liquid (solution) phase are in equilibrium. Therefore applying the reduced phase rule equation we have

$$F = C - P + 1 = 2 - 2 + 1 = 1$$

Hence the systems ice/solution,  $12H_2O$ /solution,  $7H_2O$ /solution,  $5H_2O$ /solution,  $4H_2O$ /solution, and Fe<sub>2</sub>Cl<sub>6</sub>/solution represented by the various curves are *monovariant*.

The Congruent Melting Points. At points C, E, G, I the composition of the solution in equilibrium with the respective hydrate is identical. These points, therefore, represent the congruent melting points of the different hydrates (Table 19.1).

Since a solid phase (hydrate) and liquid phase (solution) are identical at the congruent melting point, the system at points *C*, *E*, *G*, *I* has two phases and one component. It is, therefore, *nonvariant*,

$$F = C - P + 1 = 1 - 2 + 1 = 0$$

TABLE 19.1. CONGRUENT MELTING POINTS OF HYDRATES OF Fe <sub>2</sub> CI <sub>6</sub>			
Point	Hydrate		
С	37°	12H <sub>2</sub> O	
E	32.5°	7H <sub>2</sub> O	
G	56°	5H <sub>2</sub> O	
Ι	73.5°	4H <sub>2</sub> O	

**The Eutectic points.** The phase diagram of the system  $Fe_2Cl_6-H_2O$  could be split into five simple eutectic diagrams as shown by dashed lines in Fig. 19.11. The point A represents the melting point of ice, while *C* represents the congruent melting point of  $12H_2O$ . The eutectic diagram is made of the curve *AB*, the melting point curve of ice and the curve *CB*, the melting point curve of  $12H_2O$ . The lowest point attainable on these curves, B, is the eutectic point. Similarly the other eutectic points in the phase diagram are *D*, *F*, *H*, *J*.

<b>Eutectic Point</b>	Temperature	Phases in Equilibrium	
В	- 55°	ice, 12H <sub>2</sub> O, solution	
D	27.4°	$12H_2O$ , $7H_2O$ , solution	
F	30°	$7H_2O$ , $5H_2O$ , solution	
Н	55°	$5H_2O$ , $4H_2O$ , solution	
J	66°	$4H_2O$ , $Fe_2Cl_6$ , solution	

At each of these eutectic points, the system has three phases and two components. Applying the reduced phase rule equation, we have

$$F = C - P + 1 = 2 - 3 + 1 = 0$$

That is, the system is *nonvariant*.

#### THE SODIUM SULPHATE-WATER SYSTEM

Sodium sulphate forms two hydrates  $Na_2SO_4.10H_2O$  (decahydrate) and  $Na_2SO_4.7H_2O$  (heptahydrate). Furthermore, the anhydrous salt can exist in two enantiotropic crystalline forms, *viz.*, **rhombic** and **monoclinic**. The remaining phases are solid ice, solution, and vapour. Since all determinations are made at atmospheric pressure, the vapour phase is ignored. Thus the system  $Na_2SO_4$ -H<sub>2</sub>O is a **six phase condensed system**.

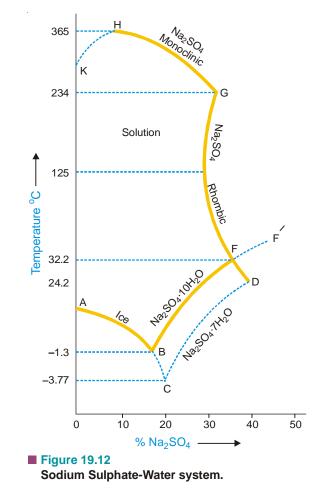
The composition of all the six phases can be represented by the constituents  $Na_2SO_4$  and  $H_2O$ . Hence the sodium sulphate-water system has **two components**.

The phase diagram (or TC graph) is shown in Fig. 19.12.

The Curve *AB*, the Melting point curve of ice. The point *A* (0°C) is the melting point of ice. The curve *AB* shows the lowering of melting point of ice on the addition of anhydrous  $Na_2SO_4$ . The two phases in equilibrium along *AB* are ice and solution. Applying the reduced phase rule equation,

$$F = C - P + 1 = 2 - 2 + 1 = 1$$

That is the system ice/solution is monovariant.



**The Eutectic point B.** At *B*, a new solid phase  $Na_2SO_4.10H_2O$  appears. This is the lowest temperature (-1.3°C) attainable or the **Eutectic Point** where three phases, namely, ice,  $Na_2SO_4.10H_2O$ , and solution can coexist in equilibrium. Applying reduced phase rule equation,

$$F = C - P + 1 = 2 - 3 + 1 = 0$$

and the system is nonvariant.

**The Curve** *BF*, **the Solubility curve of 10H\_2O.** If the system at *B* is heated and more of anhydrous Na<sub>2</sub>SO<sub>4</sub> added, we travel along the curve *BF*. Along this curve, saturated solution of sodium sulphate and Na<sub>2</sub>SO<sub>4</sub>.10H<sub>2</sub>O is in equilibrium. Thus the curve *BF* shows that the solubility of  $10H_2O$  increases with temperature until the point *F* is reached. The system Na<sub>2</sub>SO<sub>4</sub>.10H<sub>2</sub>O/solution is *monovariant*.

$$F = C - P + 1 = 2 - 2 + 1 = 1$$

**The Transition point** *F***.** At *F*, Na<sub>2</sub>SO<sub>4</sub>.10H<sub>2</sub>O loses water and changes to the anhydrous rhombic Na<sub>2</sub>SO<sub>4</sub>. Thus, this point represents the **transition temperature** (32.2°C).

$$Na_2SO_4$$
.  $10H_2O \implies Na_2SO_4 + 10H_2O$ 

This temperature may also be regarded as the **incongruent melting point** of  $Na_2SO_4.10H_2O$  as the composition of the liquid phase (solution) is different from that of the solid hydrate in equilibrium.

AT F, there are two components and three phases viz., Na<sub>2</sub>SO<sub>4</sub>.10H<sub>2</sub>O, Na<sub>2</sub>SO<sub>4</sub> and the solution. Hence the system is *nonvariant*.

#### F = C - P + 1 = 2 - 3 + 1 = 0

**The Curve** *FG*, **the Solubility curve of rhombic**  $Na_2SO_4$ . When the system at *F* is heated, ultimately all the  $10H_2O$  will disappear and we pass along the curve *FG*, the solubility curve of anhydrous rhombic  $Na_2SO_4$ . The curve shows that the solubility decreases up to  $125^{\circ}C$  with rise of temperature and then increases till we reach the point *G*. At *G* (234°C), the rhombic  $Na_2SO_4$  changes into the monoclinic form. Thus *G* represents a transition point where *enantiotropic transformation* occurs. With two components and three phases in equilibrium, the system at *G* is *nonvariant*.

$$F = C - P + 1 = 2 - 3 + 1 = 0$$

**The Curve** *GH*, **the Solubility curve of monoclinic**  $Na_2SO_4$ . On continued heating the system at *G*, ultimately the rhombic  $Na_2SO_4$  completely changes into the monoclinic  $Na_2SO_4$ . Then we pass along the curve *GH*, which is the solubility curve of the monoclinic salt. This shows that the solubility falls gradually with rise in temperature up to 365°C, the critical point of the solution. The system along *GH* has two components and two phases, namely,  $Na_2SO_4$  monoclinic and solution. Thus,

$$C = C - P + 1 = 2 - 2 + 1 = 1$$

the system is monovariant.

#### Metastable Equilibria of Na, SO<sub>4</sub>/H, O System

F

The metastable equilibria of the system  $Na_2SO_4$ -H<sub>2</sub>O are shown by dashed lines in the phase diagram.

- 1. The Curve *FF'*. If enough time is not allowed at *F*,  $10H_2O$  is not changed into anhydrous rhombic Na<sub>2</sub>SO<sub>4</sub>. The curve *FF'*, therefore, is the *solubility curve of metastable*  $10H_2O$ .
- 2. The Curve BC. If by careful cooling,  $10H_2O$  does not separate at B, we pass along the dashed curve BC. This is the *freezing point curve of metastable supercooled solution* saturated with respect to  $10H_2O$ .
- 3. The Eutectic C. At C (- 3.77°), metastable 7H<sub>2</sub>O appears. Therefore, the point C is the eutectic point where three metastable phases *viz.*, supercooled solution, ice, and 7H<sub>2</sub>O coexist in equilibrium.
- 4. The Curve *CD*. By raising the temperature of the system at *C*, we pass along the dashed curve *CD*, the solubility curve of metastable 7H<sub>2</sub>O.
- 5. The Curve FD. When a saturated solution with respect to rhombic  $Na_2SO_4$  is cooled quickly  $10H_2O$  does not appear at F (32.2°) and we pass on to D. The dashed curve FD is, therefore, *the solubility curve of metastable 10H\_2O*.
- 6. The Transition point *D*. The point *D* represents the transition point where the metastable  $7H_2O$  is changed into metastable rhombic Na<sub>2</sub>SO<sub>4</sub>.

#### EXAMINATION QUESTIONS

- 1. Define or explain the following terms :
  - (a) Phase rule

- (b) Degree of freedom
- (c) Phase (d) Component
- 2. Explain the term component. How many components are present in the following systems?

(a) Water  $\implies$  Water - vapour

(b) KCl + Water  $\implies$  KCl hydrate

- **Answer.** (*a*) 1; (*b*) 2
- 3. How many phases are present in each of the following systems :

- (i) a drop of water placed in a stoppered bottle.
- (ii) a piece of molten ice placed in a beaker covered with a watch glass.
- (*iii*) mixture of  $N_2$ ,  $H_2$  and  $O_2$ .

**Answer.** (*i*) 2; (*ii*) 2; (*iii*) 1

- 4. Draw a phase diagram for such a component system which contains more than one solid phase. Explain the following terms with the help of the diagrams :
  - (a) Triple point
  - (b) Invariant system
  - (c) Metastable equilibrium
- 5. The number of components present in the following system :
  - (*i*) a solution of common salt
  - (*ii*) MgCO<sub>3</sub>(s)  $\rightleftharpoons$  MgO(s) + CO<sub>2</sub>(g)
  - (*iii*)  $NH_4Cl(s) \implies NH_2(g) + HCl(g)$
  - **Answer.** (*i*) 2; (*ii*) 2; (*iii*) 1
- **6.** (*a*) Explain the terms
  - (i) Phase

(iii) Degree of freedom.

- How are they related?
- (b) Define Eutectic point.
- (c) Discuss the phase diagram of sulphur and water.
- 7. For one component system, the triple point is an invariant point. Discuss.
- 8. A saturated solution of sodium sulphate with excess of the salt is at equilibrium with its vapour in a closed vessel. How many phases and components are present? What are the degrees of freedom in this system?

(ii)

Component

- 9. (a) Derive Gibbs phase rule from thermodynamic considerations.
  - (*b*) Explain why the fusion curve of ice has a negative slope whereas the sublimation curve has positive slope in the phase diagram.
- **10.** Explain the following briefly :
  - (*i*) NH<sub>4</sub>Cl in equilibrium with its dissociation product is a one component system.
  - (ii) Sulphur system at any of its triple point is a non-variant system.
- **11.** (*a*) State and explain the phase rule. Explain various terms involved.
- (b) Draw and explain the phase diagram of one component three phase system.
- **12.** Explain the following terms :

(a) Eutectic point

- (b) Eutectic mixture
- (c) Condensed system (d) Triple point
- State the phase rule. Explain the various terms used in it. Discuss the derivation of the phase rule from thermodynamic considerations. (*Delhi BSc, 2000*)
- 14. Draw the complete phase diagram for water system and prove that the conclusions in regard to the degree of freedom as derived from the diagram are the same as the deduction from the phase rule. (Bhopal BSc, 2000)
- **15.** (a) Draw a well labelled phase diagram of KI-water system and discuss its salient features.
  - (b) Calculate the number of components, number of phases and degrees of freedom of the following systems:
  - (*i*) A liquid at critical temperature
  - (*ii*) A binary azeotrope

(*Mysore BSc*, 2000)

(in a closed vessel)

THE PHASE RULE 725

16.	The melting point curve of ice in the water system has a negative slope. Exphase diagram of water system.	xplain it with the help of the (Agra BSc, 2000)
17.	<ul><li>(a) Describe KI-H<sub>2</sub>O system on the basis of phase rule.</li></ul>	(11374 250, 2000)
1/.	<ul><li>(b) Explain critical solution temperature.</li></ul>	(Jiwaji BSc, 2001)
18.	Distinguish between Eutectic point and Peritectic point.	(Delhi BSc, 2001)
19.	What is the difference between Transition temperature and melting temper	
20	Determine the number of phones, components and number of decreases	(Delhi BSc, 2001)
20.	Determine the number of phases, components and number of degrees of systems :	Theedoni for the following
	(i) $N_2(g) + O_2(g) \rightleftharpoons 2NO(g)$	
	(ii) $\operatorname{Na}_2\operatorname{SO}_4.10\operatorname{H}_2\operatorname{O} \rightleftharpoons \operatorname{Na}_2\operatorname{SO}_4 + 10\operatorname{H}_2\operatorname{O}(\operatorname{g})$	(Allahabad BSc, 2001)
21.	<ul> <li>(a) Explain Triple point and Eutectic point with examples.</li> </ul>	(1111111101111 DSC, 2001)
	<ul><li>(b) Explain why the melting point curve is inclined towards pressure a</li></ul>	vis in the phase diagram of
		ri Venkateswara BSc, 2002)
22.	Calculate the number of phases, components and degree of freedom in the	following systems :
	(i) $N_2O_4(g) \rightleftharpoons 2NO_2(g)$	
	( <i>ii</i> ) Solid carbon in equilibrium with gaseous CO, CO <sub>2</sub> and O <sub>2</sub> at 100°C.	
		(Jamia Millia BSc, 2002)
23.	Briefly explain the following giving one example of each type :	· · · · ·
	( <i>i</i> ) System with upper critical solution temperature.	
	( <i>ii</i> ) System with lower critical solution temperature.	
	( <i>iii</i> ) System with both lower and upper critical solution temperatures.	
		(MD Rohtak BSc, 2002)
24.	( <i>a</i> ) Discuss the phase equilibria of a system involving two solids and liq	
	(b) Explain triangular plots.	(Jamia Millia BSc, 2002)
25.	Draw graph of water system and explain it in detail.	( <i>Jiwaji BSc</i> , 2002)
26.	Describe phenol-water system with respect to critical solution temperatu	
27.	What is the criterion for multiphase system to be in equilibrium? How are de	
28.	(a) In LiI, the equilibrium interionic distance, $r_0$ is much greater than the	
	you account for this?	
		Guru Nanak Dev BSc, 2002)
29.	In the phase diagram for water	
	( <i>i</i> ) What is upper limit of liquid-vapour equilibrium line?	
	(ii) Why is solid-liquid equilibrium line almost vertical and slightly tilter	d to the left?
		(Panjab BSc, 2002)
30.	Draw a vapour pressure composition diagram showing positive deviation	s from Raoult's law.
	(0	Guru Nanak Dev BSc, 2003)
31.	Find out the number of degrees of freedom in the following systems :	
	(i) Sulphur( $\ell$ ) $\rightleftharpoons$ Sulphur(vap)	
	( <i>ii</i> ) Saturated solution of NaCl	
	(iii) $CaCO_3(s) \rightleftharpoons CaO(s) + CO_2(g)$	
	( <i>iv</i> ) A mixture of water and water vapour at the triple point of water	

(v)  $NH_4Cl(s) \rightleftharpoons NH_3(g) + HCl(g)$ 

	$(vi)$ Na <sub>2</sub> SO <sub>4</sub> .10H <sub>2</sub> O $\implies$ Na <sub>2</sub> SO <sub>4</sub> $(s) + 10H_2O$	(Allahabad BSc, 2002)
32.	Determine the number of components, number of phases and degrees	of freedom for the following
	systems :	
	( <i>i</i> ) $H_2O(s) \rightleftharpoons H_2O(\ell) \rightleftharpoons H_2O(g)$	
	( <i>ii</i> ) $CaCO_3(s) \rightleftharpoons CaO(s) + CO_2(g)$	(Arunachal BSc, 2002)
33.	Discuss the salient features of phase diagram of sulphur system. Why ca system not exist at equilibrium.	n four phases of heterogeneous (Jammu BSc, 2002)
34.	( <i>a</i> ) Discuss the main features of phase diagram of a two component symiscible is the liquid phase.	stem (solids) that is completely
	(b) How many number of phases and components are present in the	following systems?
	( <i>i</i> ) A mixture of molten lead, silver and bismuth.	
	( <i>ii</i> ) $CaCO_3(s) \rightleftharpoons CaO(s) + CO_2(g)$	(MD Rohtak BSc, 2002)
35.	Apply phase rule to water system.	(HS Gaur BSc, 2002)
36.	Deduce the phase rule equation on the basis of thermodynamics.	(Nagpur BSc, 2003)
37.	Is it possible to obtain pure ethanol by distillation a mixture of ethanol	and water? Explain.
		(Kolkata BSc, 2003)
38.	(a) What is a condensed system? Write the reduced phase rule equation	on.
	(b) Discuss salient features of lead-silver system.	(Arunachal BSc, 2003)
39.	( <i>a</i> ) In phase equilibria, what is understood by the number of degrees rule.	of freedom and reduced phase
	( <i>b</i> ) Deduce Gibbs phase rule equation from thermodynamic considerations.	tions, making it clear what are (Guru Nanak Dev BSc, 2004)
40.	Discuss main features of the phase diagram of water system, explaining	ng especially why the slope of
	solid-liquid line is negative for water.	(Guru Nanak Dev BSc, 2004)
41.	(a) Explain the terms : component, degree of freedom, eutectic and trip of components, number of phases and degrees of freedom of a liq	
	(b) How do the phase diagram of $Kl.H_2O$ and Pb-Ag systems differ fr	rom each other?
		(Banaras BSc, 2004)
42.	Write short notes on the following :	
	( <i>a</i> ) Phase rule for condensed systems	
	(b) Functioning of freezing mixtures	(Agra BSc, 2004)
43.	(a) Derive Gibbs Phase rule thermodynamically.	
	(b) Describe an experimental method for determining a phase diagram	n of a two-component system. (Madras BSc, 2004)
44.	Calculate the degrees of freedom and number of components for a system water containing undissolved salt, in equilibrium with water vapour.	n of sodium chloride solution in
	Answer. 1 and 2	(Baroda BSc, 2005)
45.	How many degrees of freedom will be present in a solution of sodium sul vapour ?	phate in equilibrium with water
	Answer. 2	(Madurai BSc, 2005)
46.	The vapour pressure of 2,2,4-trimethylpentane at 20.7 $^{\circ}$ C and 29.1 $^{\circ}$ C a Calculate the enthalpy of vaporization of this compound.	are 40 and 60 torr respectively.
	Answer. 35.6 kJ mol <sup>-1</sup>	(Delhi BSc, 2006)
47.	Determine the number of phases, components and degrees of freedom vapour in equilibrium.	in the system : Ice, water and
	Answer. 3,1 and 0	(Agra BSc, 2006)

#### **MULTIPLE CHOICE QUESTIONS 1.** The phase rule was first discovered by (a) Nernst (b) Gibbs (c) Arrhenius (d) Le Chatelier Answer. (b) 2. Mathematically, the phase rule can be expressed by (F is the number of degrees of freedom, C the number of components and P is the number of phases of the system) (*a*) F + P = C + 2(*b*) F = C - P + 2(d) all of these (*c*) P = C - F + 2Answer. (d) 3. A system containing liquid water and water vapour has the number of phases equal to (*a*) 0 (*b*) 1 (*c*) 2 (*d*) 3 Answer. (c) A mixture of three gases $O_2$ , $N_2$ and $CO_2$ is 4. (b) 2-phase system (a) 1-phase system (c) 3-phase system (d) 4-phase system Answer. (a) 5. A mixture of two miscible liquids (ethanol and water) has the number of phases equal to (a) zero *(b)* one (*d*) (c) two three Answer. (b) 6. A mixture of two immiscible liquids (chloroform and water) constitutes a system having the number of phases equal to *(b)* (a) zero one (c) two three (d)Answer. (c) 7. Decomposition of calcium carbonate represented by the equation $CaCO_3(s) \rightleftharpoons CaO(s) + CO_2(g)$ in a closed vessel constitutes a system with number of phases equal to (*a*) 0 (b) 1 (*c*) 2 (*d*) 3 Answer. (d) 8. A saturated solution of sodium chloride is a (a) one phase system (b) two phase system (c) three phase system (d) none of these Answer. (b) 9. Water system has three phases - ice, water and vapours. The number of components in the system is (a) one (*b*) two (c) three (d) four Answer. (a) 10. A mixture of gases $O_2$ and $N_2$ constitutes one phase only. The number of components in the system is (a) zero (*b*) one (c) two (d) three Answer. (c)

11. The decomposition of  $CaCO_3$  in a closed vessel is represented by the equation  $CaCO_3(s) \rightleftharpoons CaO(s) + CO_2(g)$ 

The number of phases and components respectively are (a) 2 and 3 (b) 3 and 2 (c) 2 and 2 (*d*) 3 and 3 Answer. (b) 12. A saturated solution of sodium chloride in contact with solid solute has the phases and components equal to (*a*) 2 and 2 (*b*) 2 and 3 (*d*) 3 and 3 (c) 3 and 2 Answer. (a) 13. The total number of variable factors which must be specified so that the remaining variables are fixed automatically and the system is completely defined. It is known as (a) a phase (b) a component (c) degrees of freedom (d) none of these **Answer.** (*c*) 14. For a pure gas and mixture of gases, the degrees of freedom are (*a*) 2 and 2 (b) 2 and 3 (c) 3 and 2 (*d*) 3 and 3 Answer. (b) 15. A saturated solution of NaCl in water has degrees of freedom equal to (a) one (*b*) two (c) three (d) four Answer. (a) **16.** For one component system the phase rule is (*a*) F = 3 - P(*b*) F = 2 - P(c) F = 1 - P(d) none of these Answer. (a) 17. The vapour pressure of the metastable phase is always \_\_\_\_\_ than that of the stable phase at the same temperature (a) lower (b) higher (c) constant (d) none of these Answer. (b) **18.** At a triple point (a) both the temperature and pressure are fixed (b) only the temperature is fixed (c) only the pressure is fixed (d) sometimes pressure and sometime temperature is fixed Answer. (a) 19. The occurrence of the same substance in more than one crystalline forms is known as (a) isomerism (b) racemisation (c) polymorphism (d) none of these **Answer.** (*c*) 20. The temperature at which a polymorphic substance changes from one form to another is called (*a*) equilibrium temperature (b) triple point (c) Boyle's temperature (d) transition temperature Answer. (d) 21. For one phase and one component system, the degrees of freedom are equal to (*a*) 1 (*b*) 2 (c) 3 (d) 4 Answer. (b)

THE PHASE RULE 729

22. When a single phase is present in a two component system, the degree of freedom is (a) zero (b) one (c) two three (d)Answer. (d) 23. The number of components present in the following systems (i) Water  $\rightleftharpoons$  Water vapour (*ii*) KCl + Water  $\implies$  KCl hydrate (b) 1 and 2 (a) 1 and 1 (c) 2 and 1 (*d*) 2 and 3 Answer. (b) 24. The decomposition of  $NH_4Cl$  is represented by the equation  $NH_4Cl(s) \implies NH_3(g) + HCl(g)$ The number of components present in the system is (*a*) 0 (*b*) 1 (*c*) 2 (*d*) 3 Answer. (d) 25. The number of components in a solution of common salt is (a) 0(b) 1 (*c*) 2 (*d*) 3 Answer. (c) 26. A drop of water is placed in a stoppered bottle. How many phases are present in the system? (*a*) 0 (*b*) 1 (*c*) 2 (*d*) 3 Answer. (c) 27. A piece of molten ice is placed in a beaker covered with a water glass. How many phases are present in the system? (*a*) 0 (*b*) 1 (*c*) 2 (*d*) 3 Answer. (c) 28. A system with zero-degree of freedom is known as (a) monovariant (b) bivariant (c) invariant (d) none of these Answer. (c) 29. For a three phase system with one component, the degree of freedom according to phase rule is (*a*) 0 (b) 1 (*c*) 2 (d) 3 Answer. (a) **30.** The transition temperature of a substance is that temperature at which (a) one enantiomer changes into another enantiomer (b) one allotropic form changes to another (c) all the three phases (solid, liquid and gas) can co-exist in equilibrium (*d*) none of the above Answer. (b) 31. A dilatometer is an apparatus used to measure (*a*) transition temperature (b) triple point (c) eutectic point (d) all of these Answer. (a) **32.** The reduced phase rule for a condensed system is

130	19	PHYSICAL CHEMISTRY			
	(a) $F =$	C - P + 2	(b)	F' = C - P + 1	
	(c) $F' =$			F = C - P + 3	
	(a) 1 = c 1 + 5 Answer. (b)				
33.	The phase rule is applicable to				
		nogenous systems			
	(b) reversible systems				
	(c) irreversible systems				
	(d) heterogeneous system whether physical or chemical				
	Answer. (d)				
34.	At a triple point				
	(a) three phases co-exist in equilibrium				
	(b) the vapour pressure is equal to the atmospheric pressure				
	(c) there are three components in equilibrium				
		(d) there are three degrees of freedom			
	Answer. (a)				
35.	For one component system, at triple point the number of degrees of freedom is				
	(a) zero			one	
	( <i>c</i> ) two		. /	three	
	Answer.				
36.	For one component system, there does not exist a quadruple point as the number of degrees of freedom				
	cannot be				
	(a) zero	)	<i>(b)</i>	-1	
	( <i>c</i> ) 1		( <i>d</i> )	2	
	Answer. (b)				
37.	The sulphur system has four phases: rhombic, monoclinic, liquid and vapour sulphur. It is				
	(a) one	-component system	( <i>b</i> )	two-component system	
	(c) three	e-component system	( <i>d</i> )	four-component system	
	Answer.	Answer. (a)			
38.	Which one of the following is not a heterogenous system?				
	(a) CaC	$CO_3(s) \rightleftharpoons CaO(s) + CO_2(g)$	( <i>b</i> )	Water vapour 🛁 Water	
		$_4$ Cl(s) $\rightleftharpoons$ NH $_3$ (g) + HCl(g)			
		nswer. ( <i>d</i> )			
39.	For a bivariant system, the degrees of freedom are				
	(a) one			two	
	(c) thre	e	(d)	four	
		nswer. (c)			
40.	A saturated solution of NaCl has one degree of freedom. It is				
	( <i>a</i> ) mor	novariant	( <i>b</i> )	non-variant	
	( <i>c</i> ) bi-v	variant	( <i>d</i> )	none of these	
	Answer.	<i>(a)</i>			
41.	For a two component system in a single phase, the degree of freedom is				
	(a) zero	)	( <i>b</i> )	one	
	( <i>c</i> ) two	,	( <i>d</i> )	three	
	Answer. (d)				
42.	A one component system has four phases. Can the four phases co-exist in equilibrium?				
	( <i>a</i> ) no		( <i>b</i> )	yes	
	( <i>c</i> ) som	netimes	( <i>d</i> )	none of these	

Answer. (a).